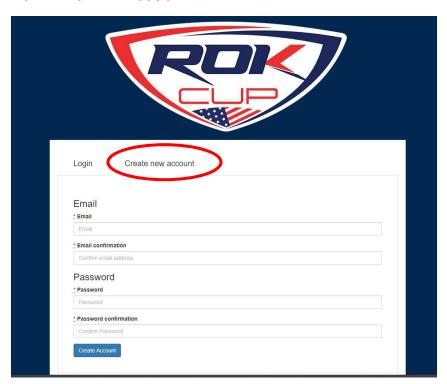


ALPHA TIMING – ROK SONOMA REGISTRATION PROCESS

STEP 1: REGISTRATION LINK

https://rokcup.alphatiming.co.uk/register/events

STEP 2: CREATE ACCOUNT



STEP 3: CHOOSE EVENT



STEP 4: ENTER EVENT



STEP 5: CHOOSE CLASS

ROK SONOMA RACE 1 Sonoma Raceway

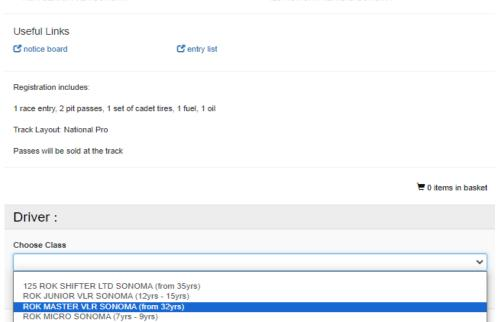
Classes

- ROK MICRO SONOMA
- ROK MINI SONOMA
- ROK JUNIOR VLR SONOMA
- · ROK SENIOR VLR SONOMA

- ROK MASTER VLR SONOMA
- ROK SHIFTER SONOMA entered
 ROK SHIFTER MASTER SONOMA

ed by LL dipric

125 ROK SHIFTER LTD SONOMA



STEP 6:

KART NUMBER: WILL BE THE SAME FOR ALL 8 RACES

TRANSPONDER: OWN OR RENTED

ROK MINI SONOMA (8yrs - 12yrs)

ROK SHIFTER MASTER SONOMA (from 32yrs) ROK SHIFTER SONOMA (from 15yrs) ROK SENIOR VLR SONOMA (from 15yrs)

SUBMIT ENTRY

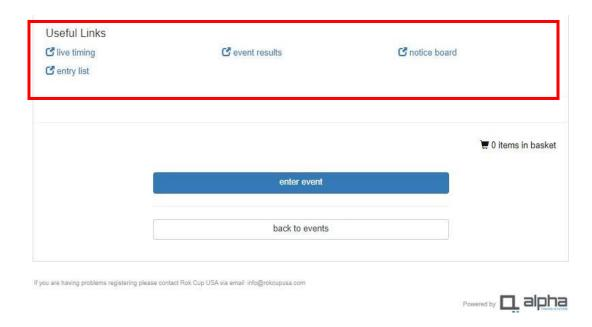
STEP 7:

OPTION AVAILABLE: PURCHASE PRACTICE TIRE SET, FUEL, OIL OR PRACTICE PASSES

STEP 8:

USEFUL LINKS

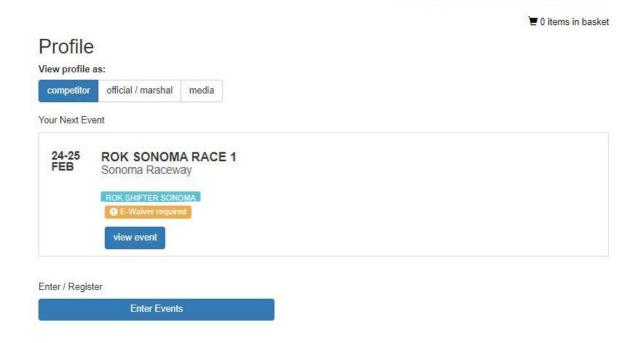
ENTRY LIST / LIVE TIMING/ EVENT RESULTS



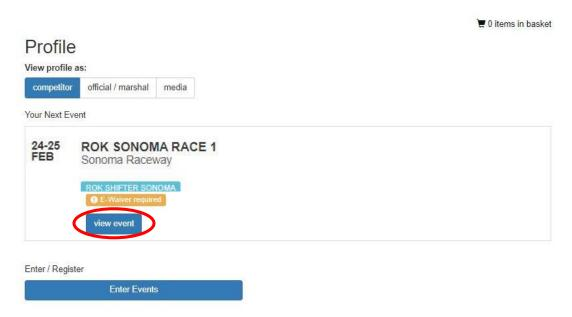
AFTER YOU HAVE REGISTERED, MAKE SURE TO SIGN THE DRIVER E-WAIVER. TO GET A DRIVER WRISTBAND FOR THE RACE, THE WAIVER MUST BE SIGNED.

STEP 8: SIGN DRIVER E-WAIVER

AFTER REGISTER IT WILL TAKE YOU TO YOUR PROFILE SHOWING THE EVENT YOU JUST REGISTERED



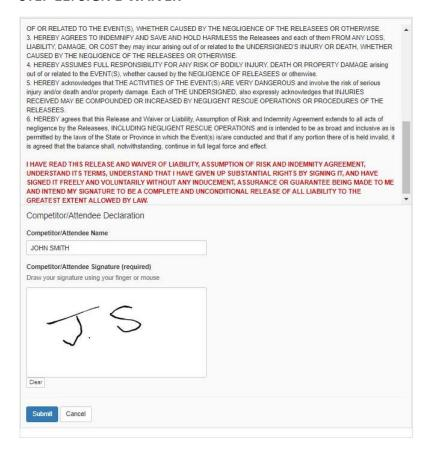
STEP 9: CLICK ON VIEW EVENT



STEP 10: CLICK ON SIGN-ON



STEP 11: SIGN E-WAIVER



STEP 12: YOUR DRIVER'S REGISTRATION IS DONE

